

Towards a culture of low-carbon research for the 21<sup>st</sup> Century

Corinne Le Quéré, Stuart Capstick, Adam Corner, David Cutting, Martin Johnson, Asher Minns, Heike Schroeder, Kate Walker-Springett, Lorraine Whitmarsh, Ruth Wood

March 2015

Tyndall Centre for Climate Change Research

Working Paper 161

## A clean, green science machine

As the world warms and technology improves, researchers and institutions should look at their carbon footprints and question whether they really need to travel to academic conferences.

**SNAPSHOT** 

Travel responsibly

# The Tyndall Travel Strategy

Corinne Le Quéré
Tyndall Centre for Climate Change Research
University of East Anglia

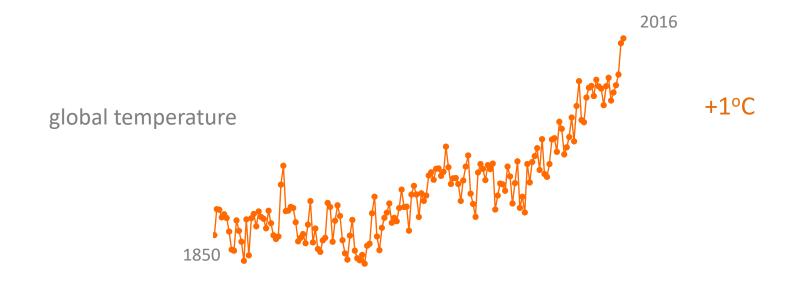
with contributions from Stuart Capstick, Adam Corner, David Cutting, Martin Johnson, Asher Minns, Heike Schroeder, Kate Walker-Springett, Lorraine Whitmarsh, Ruth Wood, and the Tyndall community

Tyndall Working Paper 161 http://tyndall.ac.uk/travel-strategy

Nature, Editorial



## zero emissions needed to address climate change







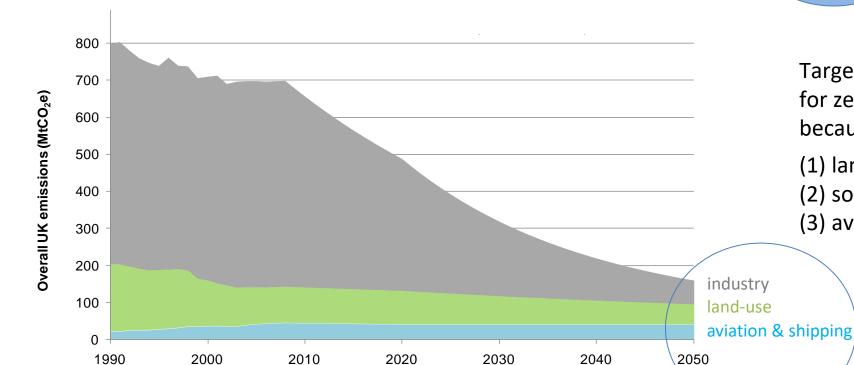


## good news: we have been heard...

Switzerland, UK, EU (and USA) all working towards 70-85% emission reductions by 2050

UK planned emissions reductions by sector

these are the plans of the UK Government, not the scientists, the government!

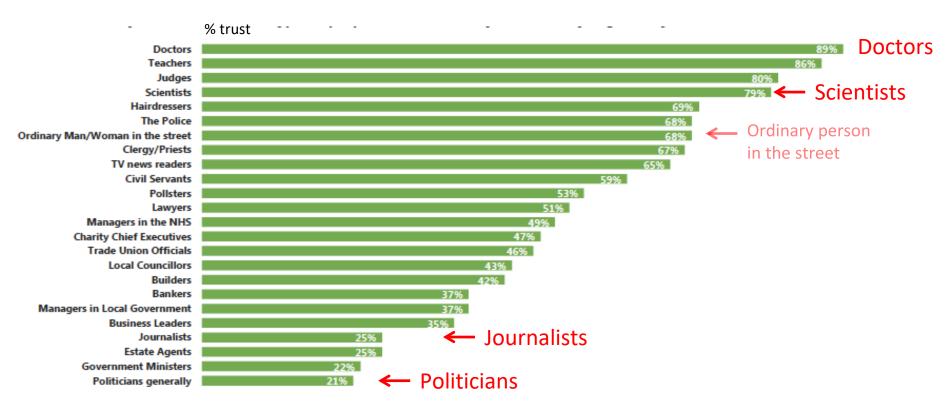


Targets for most sectors are for zero emissions by 2050, because 3 sectors can't:

- (1) land-use
- (2) some industrial processes
- (3) aviation

## more good news: we are trusted

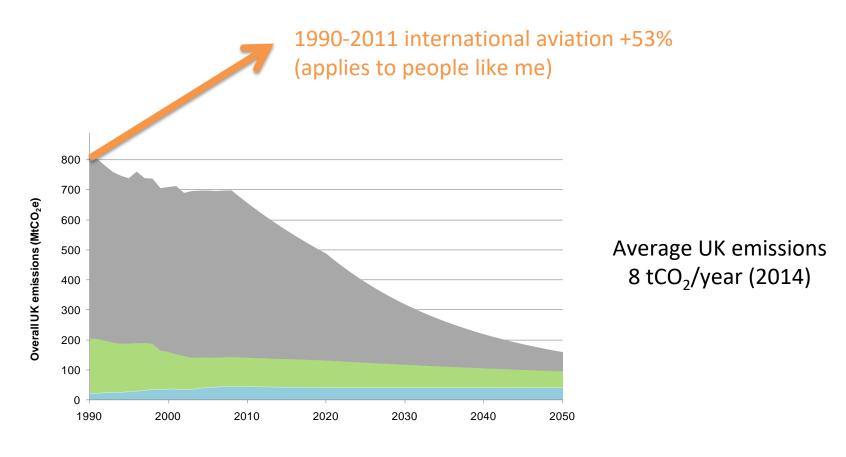
survey: do you generally trust these people to tell the truth?





## do as I say, not as I do...

My professional travel emissions during 2011-2015 =  $12 \text{ tCO}_2$  per year Emissions from long-haul flights dominate our professional carbon footprint At the Tyndall Centre, there is no correlation between seniority and carbon footprint



aviation technology/carbon offsets not enough

## Is science above all?

## Do we need to fly to do good science?

	I'm travelling	I'm home		
Generate ideas	exceptional stimulation	wider audience		
Make connections	build trust	wider network		
Assess progress	easy & fast	improving		
Promote work	kudos	new metrics		
Financial cost	limiting	free		
Time cost	efficient	savings		
Personal impact		widen access		

our issue is largely cultural what we need is a plan...

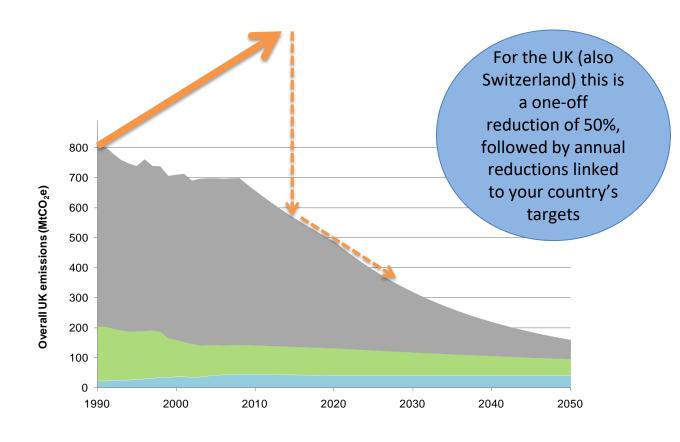
## **Tyndall Travel Strategy**

http://www.tyndall.ac.uk/travel-strategy

The Tyndall travel strategy is simple, self-guided, open and transparent.

Members monitor themselves and create their own objectives.

We recommend to align your professional carbon reductions to the targets of the country where you live.

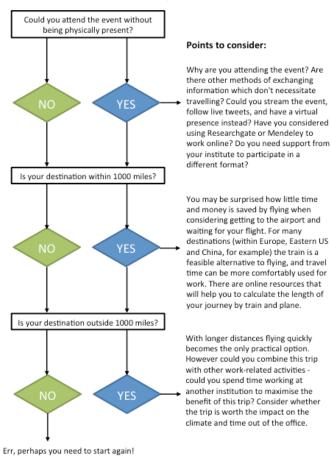


#### **Code of conduct:**

- 1. Monitor, justify, reduce
- 2. Support, encourage, stimulate
- 3. Reward

# Tyndall Travel Strategy <a href="http://www.tyndall.ac.uk/travel-strategy">http://www.tyndall.ac.uk/travel-strategy</a>

### 1. think before you travel



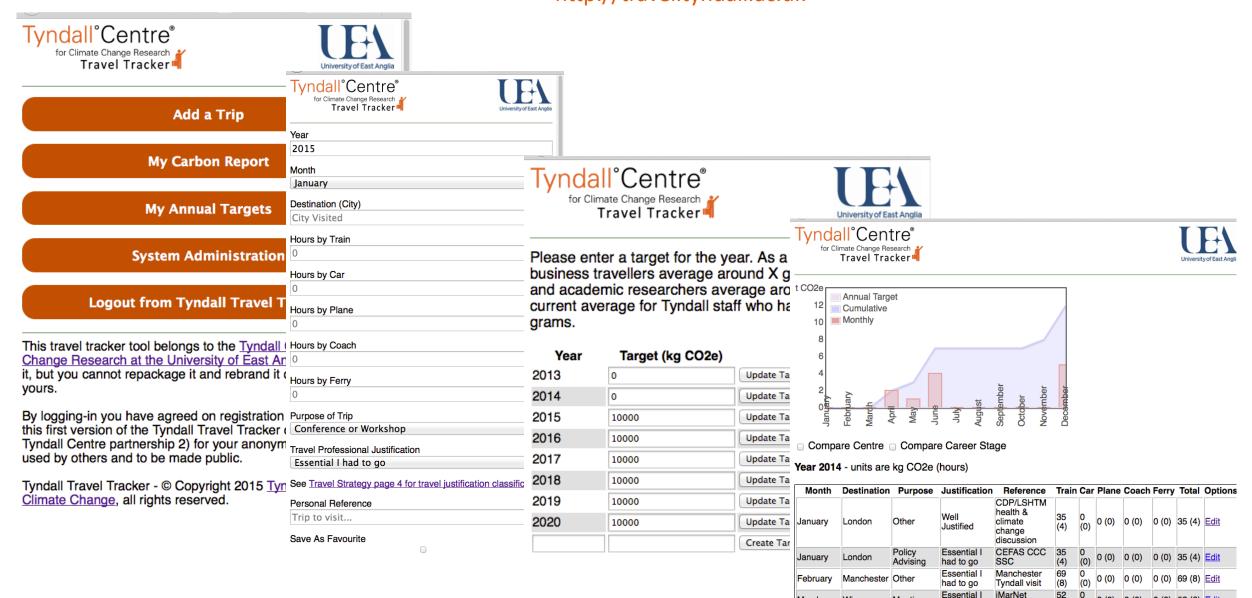
### 2. justify your travel

Weight	Justification				
1	Well justified emissions, for example: Conduct field work. Travel informs directly policy on climate change and global sustainability (e.g. IPCC). Travelling to meet contractual engagement (e.g. from research grants), with no alternative options available. Risk of job loss with refusal to travel.				
	And for Stage 1: Present and promote own research. Establish contacts.  Attend and present work at project meetings.				
2	Useful but with potential for using alternative options.				
	Stage 1: Attend a workshop not directly related to own research.				
	Stage 2: Travel to present own work and promote own research.				
	<u>Stage 3:</u> Travel to explore new topics. Could lead to important research or funding for own or group/institute research. Travel acts to move projects or significant collaborations forward (e.g. Fudan).				
3	Less well justified with much potential for using alternative options. Good value mainly for low-emissions travel.				
	Stage 3: Travel to present own work and promote own research. Travel to establish or maintain own collaborations. Invited guest lectures.				
4	Poorly justified emissions. Good value only for low-emissions travel.				
	Travel to keep up to date or renew connections with colleagues. No results presented. Little pre-travel arrangements made to optimize the usefulness of the meeting.				

# 3. account for your emissions in hours spent moving

Transport Mode	Km / hour <sup>1</sup>	Wh /pkm²	gCO <sub>2e</sub> /wh <sup>3</sup>	kgCO <sub>2e</sub> /pkm <sup>4</sup>	kgCO₂e /hour	Normalised to EU HS Rail (unit less)
Car	100			0.22965	23	3.8
Coach	90			0.0355	3.2	0.5
Ferry	46			0.1378 <sup>6</sup>	6.3	1
Rail						
European high speed electric	200	70	0. 4310	0.0302	6.0	1
European Intercity electric	160	77	0. 4310	0.0332	5.3	0.9
European intercity diesel	160			0.0657	11	1.7
UK average	150			0.0576	8.6	1.4
Air	•	•	•		•	•
UK Domestic	850			0.3622	217	36
European	850			0.21357	181	30
International	850			0.2512	214	35

# Tyndall Travel Tracker (not yet beautiful but can be shared) http://travel.tyndall.ac.uk



Winsor

London

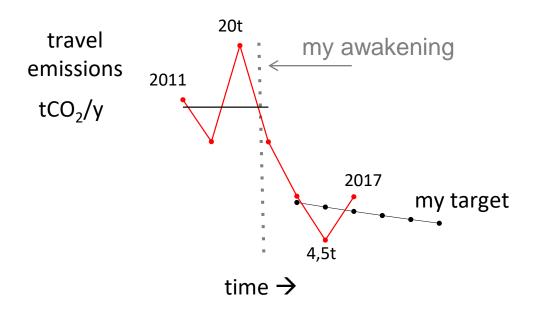
0 (0) 0 (0) 0 (0) 52 (6) Edit

0 (0) 0 (0) 0 (0) 35 (4) Edit

workshop

Justified

#### My public disclosure:



New Orleans, March 2016







Virtual plenary by @clequere to reduce carbon footprint. From the back I didn't realize it was virtual. #OSM16

#### What has worked:

- Raised awareness
- Support for individual efforts
- Multiple events adapted to low-C
- Engagement with others (Harvard Kennedy School, LSCE, Zurich Uni/ETH)

### Some challenges:

- Monitoring difficulty because of voluntary basis
- Missing institutional support (universities, funders, scientific bodies)
- Obstacles to career development from limited engagement