



How confident am I when it comes to passing oral exams at ETH?

On a scale from 1-10

1 = not confident

10 = super confident



Agenda 6.15 – 8.00 pm.

1. Introduction

2. General thoughts about oral exams


Prof. Dr. Andreas Vaterlaus (D-PHYS)

3. Staged scenes

Nicole Tobler, Sean Douglas, Angela Kosturanova / Dr. Daniel Köchli, Regula Cinelli


4. Questions

- The setting
- Preparation
- Arriving
- During the exam
- At the end.




Quelle: https://www.express.de/koeln/querbeat-spielt-konzert-in-koeln-ansage-an-querdenker-79426






- The setting
- Preparation
- Arriving
- During the exam
- At the end.








You have to be ready to:

- Talk about the topic of the course
- Show what you know
- Make notes on a pad or white (black) board

- The setting
- Preparation
- Arriving
- During the exam
- At the end.





Co-examiner and / or examiner take notes – that is normal




- Preparation
- Arriving
- During the exam
- At the end.

Normally it is more about your understanding of the basic concepts and not about detailed factual knowledge!




Be prepared to explain in more detail what you say or what you write down



- The setting
- Preparation
- Arriving
- During the exam
- · At the end.

Ask clarifying questions when needed!

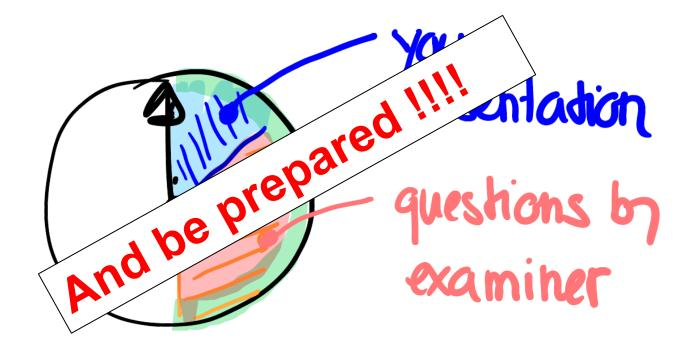
You can also repeat the question in your own words (to make sure you understood it right and this also gives you time to think)



- The setting
- Preparation
- Arriving
- During the exam
- · At the end.

- If you do not know it, tell them! – they will ask another question (most likely)
- Do not talk in loops to burn time!!
- Think aloud!

How will it be??



- The setting
- Preparation
- Arriving
- During the exam
- · At the end.

A possible setting could be that you present something (perhaps 10 minutes out of 30 minutes).

This is followed by questions addressing an other topic of the course or by questions about what you explained

Make sure you know the setting!




- Be ready to talk about the topic of the course!!
- Prepare the first part well if you are allowed to present for example your favorite topic of the course.
- Practice your presentation! Think about the plots you want show or draw!
- Think about possible questions of the examiner or relations to other topics.

- The setting
- Preparation
- Arriving
- During the exam
- At the end.




- The setting
- Preparation
- Arriving
- During the exam
- · At the end.



- Be on time take one bus earlier!! They are always late when you have your exam!!
- <u>Say hello</u>! Normally we shake hands but this might not be a good idea in Corona times!! And say who you are.
- Know the name of the examiner who taught the course!!!!
- Look at examiner and co-examiner but do not stare at them!;-))
- Dress normally! (you should feel comfortable)

- · The setting
- Preparation
- Arriving
- During the exam
- At the end.



Narrow question

- → short and precise answer
- Broad question
 - → give your answer a structure (do not "jump" go from the main idea to more detailed aspects)
 - → ask for clarification if you are not sure weather you do it right!
- Generally: Think aloud let them know where you are.

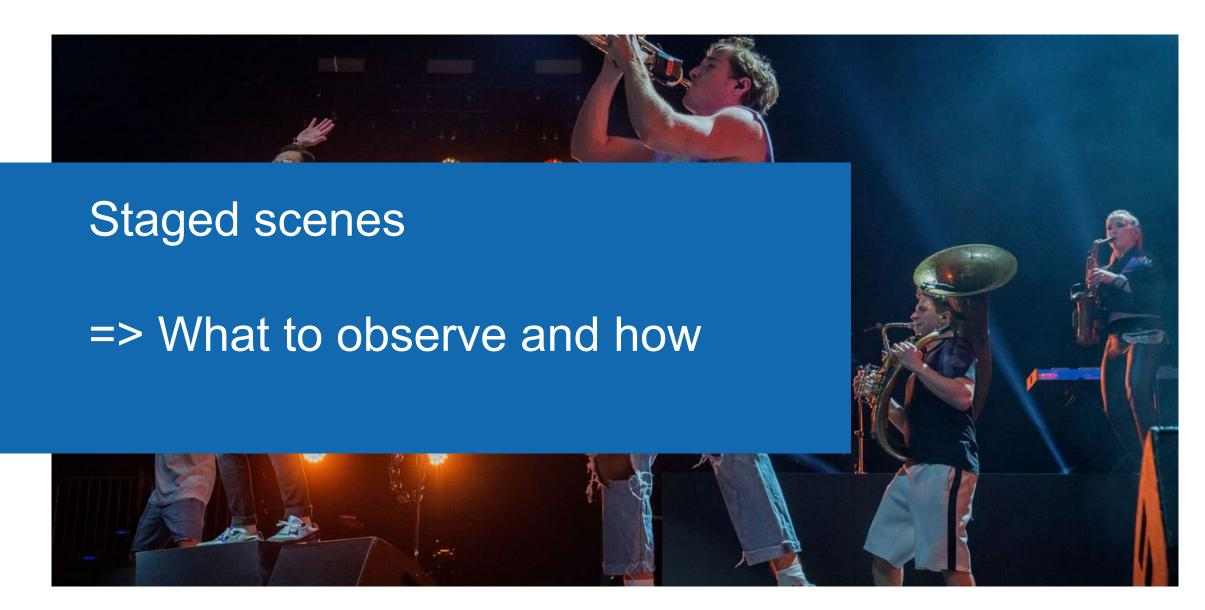
- The setting
- Preparation
- Arriving
- During the exam
- · At the end.




- Say goodbye!
- They are basically not allowed to tell you the grade! – And the two have to discuss first!
 - → Do not expect a comment regarding how you did!



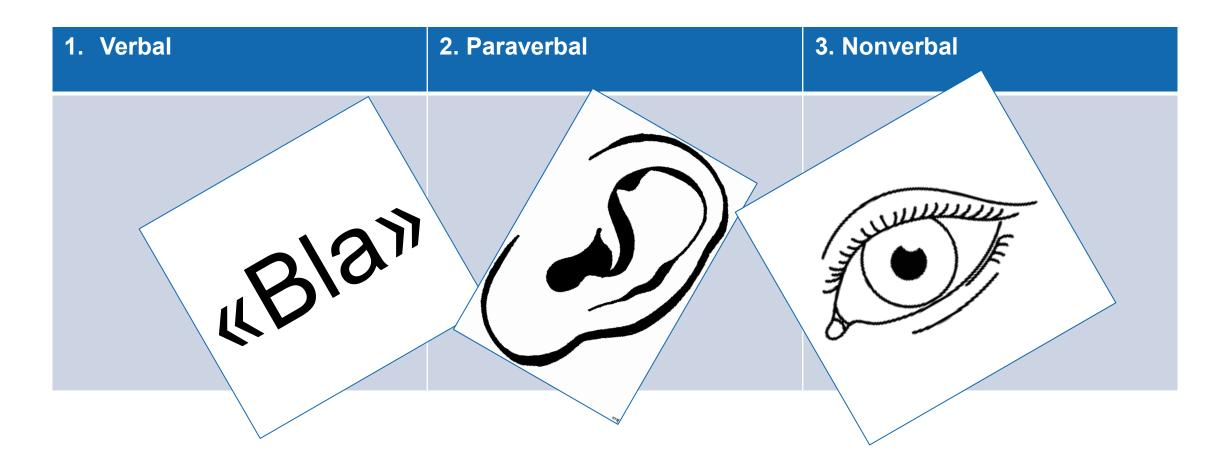
ETH zürich



- Aspects of communication
- Observation instruction
- First scene
- Observation instruction
- Second scene
- Third scene



- Aspects of communication
- Observation instruction
- First scene
- Observation instruction
- Second scene
- Third scene





- Aspects of communication
- Observation instruction
- First scene
- Observation instruction
- Second scene
- Third scene

1. Verbal	2. Paraverbal	3. Nonverbal
Vocabulary	• Volume	• Posture
 How is the student saying things, expressing him- 	• Tone	Legs, arms, hands
/herself«uhm»,	• Cadence •	Face



- Aspects of communication
- Observation instruction
- First scene
- Observation instruction
- Second scene
- Third scene

Focus	OBSERVATION	EFFECT	WISH
 1. Language Vocabulary How is the student expressing herself «uhm», 		I get the impression	Say
2. VoiceVolumeToneCadence	Describe exactly!	It makes me think It makes me feel My immediate	Act Make use of
 3. Body language & gesture Posture Legs, arms, hands Face 		reaction on this behavior is	



- Aspects of communication
- Observation instruction
- First scene
- Observation instruction
- Second scene
- Third scene

Focus	OBSERVATION	EFFECT	WISH
1. LanguageVocabularyHow is the student expressing herself«uhm»,	I hear a lot of dull words.	 It gives me the impression, that the student does not have expertise in this research field. It makes me wonder, whether he understands the topic. 	 I wish for the student to be more precise in the statements. I think it were better, if the student would use more adequate terms that are common in this academic field.
2. VoiceVolumeToneCadence	The student speaks fast.	 I can hardly follow her even thoung I want to. I'm getting annoyed. I realise that I'm loosing my interest and that my thoughts start wandering off. 	 I wish for the student to slow down her speaking I expect it to be helpful if she ensured that the examiner is following (by eye contact, by asking,)
 3. Body language & gesture Posture Legs, arms, hands Face 	 I see that the student does not move at all and is sitting there like a pillar of salt. I observe, that the facial expression is frozen, there is no frowning or smiling. 	 This is disconcerting, I feel tense and immobile too. It makes me feeling uncomfortable. I have difficulties to focus on what she is saying. I feel unable to establish a connection. 	 I wish the student would move her hands and arms to illustrate and support her explanations I imagine it were better if the student would breathe deeply. I wish the student would make eye contact with the professor.



Wake up your voice

https://www.youtube.com/watch?v=hb1Cv7aDXmk

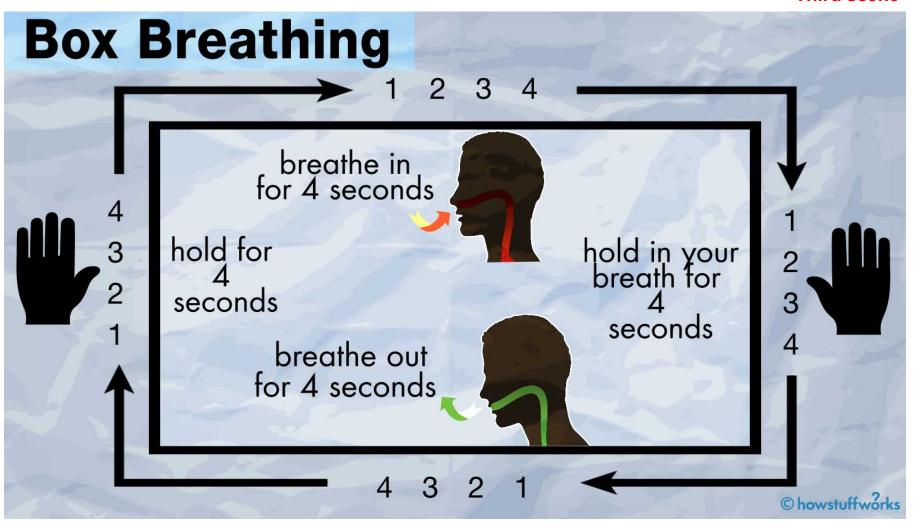
- Aspects of communication
- Description, effect on me
- First Scene
- Description, effect on me, wish
- Second Scene
- Third Scene





Curb the freak-out moment

- Aspects of communication
- Description, effect on me
- First scene
- Description, effect on me, wish
- Second scene
- Third scene



Tips and Tricks for your Oral Exams

Let's sum up:

- 1. Experience: **Skills** already developed during past school / university years
- 2. Information: **Expertise** regarding the procedure of oral exams and learning techniques
- 3. Reflection: **Awareness** of the effects of verbal, paraverbal and nonverbal behavior

How confident am I when it comes to passing oral exams at ETH?

On a scale from 1-10

1 = not confident

10 = super confident



Foster your self-confidence

What insight made me shift my position on the self-confidence scale?

What is my first little step to maintain this position?
 ... to get one point higher?





Counselling & Coaching

Daily student life / personal concerns www.ethz.ch/counselling-coaching

International Student Support

Practical, non-study related advice www.ethz.ch/international-students

Student Exchange Office

Practical, non-study related advice www.incoming.ethz.ch



Sources

Images:

www.ethz.ch

www.pixabay.com

https://www.gratis-malvorlagen.de/medizin/ohr-2/

http://www.ultracoloringpages.com/p/eye-coloring-page/c5e8618caf7626ceed8f49ab07c9a400

https://www.express.de/koeln/querbeat-spielt-konzert-in-koeln-ansage-an-querdenker-79426

https://health.howstuffworks.com/wellness/stress-management/box-breathing.htm

