

## ETH meets SMO

Dirk Boedeker, Siemens Mobility AG (Schweiz)

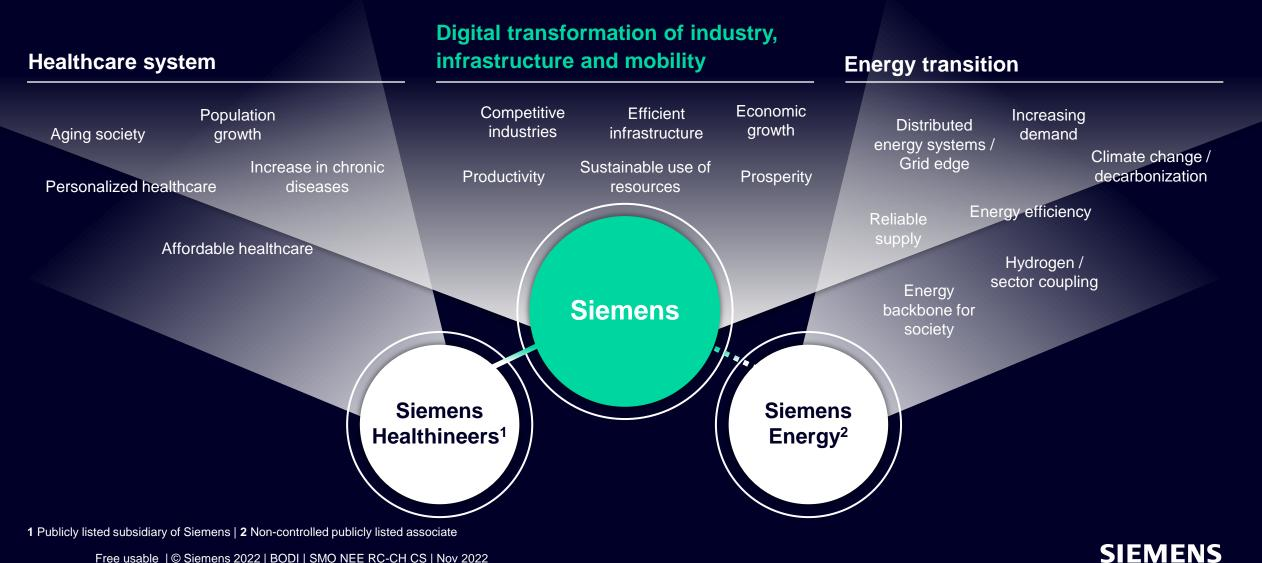
SIEMENS

Free usable | © Siemens 2022 | BODI | SMO NEE RC-CH CS | Nov 2022

# Siemens AG



### Technology to transform the everyday Providing technology solutions to address the greatest challenges of our time



### **Our DEGREE framework** sets clear priorities for Sustainability at Siemens





# Siemens in Switzerland





### Reinforcing Switzerland's attractiveness

**#1** largest industrial employer in Switzerland **#2** second largest employer in the canton of Zug

5295\*

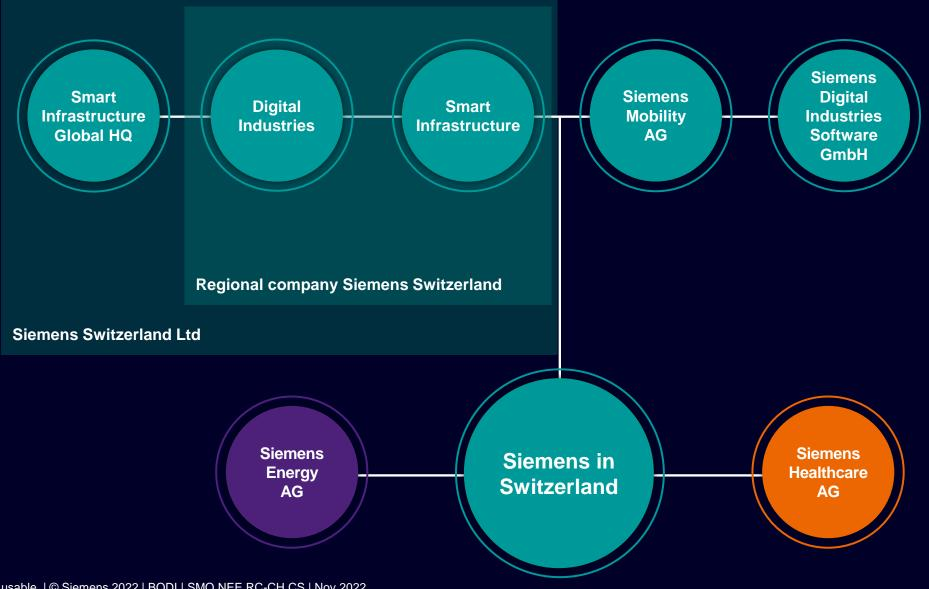
employees on more than 20 sites across Switzerland SI HQ Zug

Global HQ of Smart Infrastructure with 69,600 employees\* and €14 billion turnover\*

\* on 30 September 2020




#### **Siemens in Switzerland**



## Siemens Mobility Heavy metal moves into the cloud



#### Moving beyond. Moving people and goods sustainably and seamlessly from the first mile to the last





Customer services

Services for Rolling Stock and Rail Infrastructure, throughout the entire lifecycle





# **Digitalization** What is the challenge\* ?

...for us at Siemens Mobility at least



#### Aligning the physical and the virtual world



# What has changed within Siemens Mobility so far ?

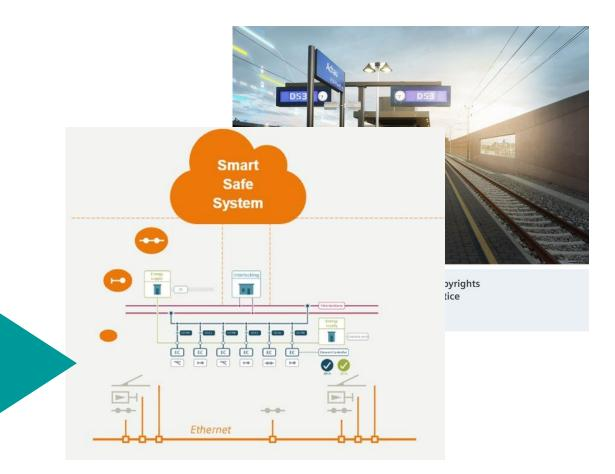
Free usable | © Siemens 2022 | BODI | SMO NEE RC-CH CS | Nov 2022



#### From relais-based Interlockings to «Interlocking-in-the-cloud»



- Proprietory interfaces
- Proprietory hardware
- Analog communication
- On-site operation



- Standardized interfaces
- COTS (commercial of the shelf)
- Digital communication
- Remote operation

#### Free usable | © Siemens 2022 | BODI | SMO NEE RC-CH CS | Nov 2022

### From manual measurement to automated measurement



- Manual interaction / man power required
- Partly dirty & risky work
- More measurements leading to higher costs
- Error prone matching wheel data



- No manual labour required
- Data capturing without exposure to dirt / risks of injury
- Measurement can be done at every pass
- 100% match wheel data



#### From manual check to automated check



- Manual interaction with two head count on site («Zwei-Augen-Prinzip»)
- Paper: might get wet, damaged or lost
- Effort to transfer paper to data base
- Error prone: on site due to weather, darkness; in office when transferring the data



- Automated check-sum comparision
- Only one person on site required
- Data is automatically forwarded into data base
- «Error free» due to minimized manual work

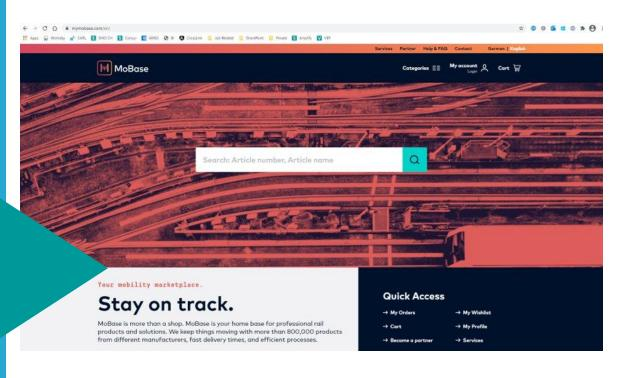
#### Free usable | © Siemens 2022 | BODI | SMO NEE RC-CH CS | Nov 2022

### From price-lists to online-shopping

#### Preisliste 2021 / 766610 (in CHF)

| Mat-Nr.                  | Material oder            | Materialbezeichnung                         |                            |             | Preis ab ME ( in CHF ) |          |                      |          |          |          |          |          |        |         |  |
|--------------------------|--------------------------|---|----------------------------|-------------|------------------------|----------|----------------------|----------|----------|----------|----------|----------|--------|---------|--|
|                          | Vertrag<br>Nummer        |   | Produktgruppe              |             |                        |          |                      |          |          |          |          |          |        |         |  |
| AFA 2-1                  | 272-10-5006              | Instrumentengel R 34 K                      | 3 - Relaisstellwerke       |             | 130.00                 | 130.00   | 130.00               | 126.10   | 121.10   | 119.90   | 118.70   | 118.70   | 118,70 | 118.7   |  |
| AKK 2-3                  | offen                    | KLEBSTOFF "3M-EC 1099"                      | nicht bekannt              |             | 22.00                  | 21.40    | 20.50                | 20.30    | 20.30    | 20.30    | 20.30    | 20.30    | 20.30  | 20.3    |  |
| KR 33-80                 | 272-10-4010              | RUND-MOOSGUMMI EPDM                         | 7 - Signale                |             |                        |          |                      |          |          |          | 1.05     | 1.05     | 1.05   | 1.0     |  |
| KR 33-81                 | offen                    | RUND-MOOSGUMMI EPDM. L = 1170 mm            | nicht bekannt              |             | 2.90                   | 2.90     | 2.90                 | 2.90     | 2.80     | 2.70     | 2.60     | 2.60     | 2.60   | 2.6     |  |
| KR 33-90                 | offen                    | RUND-MOOSGUMMI EPDM                         | nicht bekannt              |             | 2.00                   | 2.00     | 2.00                 | 2.00     | 2.00     | 2.70     | 2.25     | 2.25     | 2.25   | 2.2     |  |
| M 4-2                    | 210-01-801               | SCHILDGEHAEUSE                              | 7 - Signale                |             | 90.00                  | 90.00    | 90.00                | 90.00    | 90.00    | 90.00    | 90.00    | 90.00    | 90.00  | 90.0    |  |
| ES 1014- 2               | offen                    | LAENGSKANAL EINSTELLBAR                     | 6 - Weichen                | auf Anfrage | 80.00                  | 80.00    | 80.00                | 80.00    | 80.00    | 80.00    | 80.00    | 80.00    | 80.00  | 00.0    |  |
| ES 1307- 11              | offen                    | LAGERUNG MIT WINKELHEBELKASTEN              | 6 - Weichen                | auf Anfrage |                        |          |                      |          |          |          |          |          |        |         |  |
| ES 1308- 11              | offen                    | LAGERUNG MIT WINKELHEBELKASTEN              | 6 - Weichen                | auf Anfrage |                        |          |                      |          |          |          |          |          |        | _       |  |
| ES 1414- 3               | offen                    | DECKHAUBE MIT TRAVERSE                      | 6 - Weichen                | auf Anfrage |                        |          |                      |          |          |          |          |          |        | _       |  |
|                          | 251-33-0011              | DECKHAUBE                                   | 6 - Weichen                | au Anirage  | 175.00                 | 175.00   | 169.80               | 163.00   | 161.40   | 161.40   | 161.40   | ▶ 161.40 | 161.40 | 161.4   |  |
| ES 1415-11               | offen                    | KASTEN                                      | 6 - Weichen                |             | 862.00                 | 862.00   | 862.00               | 862.00   | 862.00   | 862.00   | 862.00   | 101.40   | 862.00 | 862.0   |  |
| ES 1415-11<br>ES 1415-12 | offen                    | KASTEN                                      | 6 - Weichen                |             | 982.00                 | 982.00   | 982.00               | 982.00   | 982.00   | 982.00   | 982.00   | 2.00     | 982.00 | 982.0   |  |
| ES 1415-12               | offen                    | ANSCHLUSSKANAL                              | 6 - Weichen                |             | 830.00                 | 830.00   | 830.00               | 830.00   | 830.00   | 830.00   | 830.00   |          | 830.00 | 830.0   |  |
|                          | 272-10-0075              | ANSCHLUSSKANAL                              | 6 - Weichen                |             | 794.00                 | 794.00   | 794.00               | 794.00   | 794.00   | 794.00   | 794.00   | -        | 4.00   | 794.0   |  |
| ES 1416- 12              |                          |   |                            |             |                        |          |                      |          |          |          |          |          | 00     |         |  |
|                          | 234-64-1001<br>212-62-51 | ANSCHLUSSKANAL<br>WINKELHEBEL MIT LAGERBOCK | 6 - Weichen<br>6 - Weichen |             | 1'440.00               | 1'440.00 | 1'440.00<br>1'348.00 | 1'440.00 | 1'440.00 | 1'440.00 | 1'440.00 | -        |        | 1'440.0 |  |
| ES 1417- 1               |                          |   |                            |             | 1'390.00               |          |                      |          |          |          |          | -        |        |         |  |
| ES 1417- 3               | 212-62-53                | WINKELHEBEL MIT LAGERBOCK                   | 6 - Weichen                |             | 1'390.00               | 1'390.00 | 1'390.00             | 1'390.00 | 1'390.00 | 1'390.00 | 1'390.00 | -        |        | 20      |  |
| ES 1417- 3               | 212-62-53                | WINKELHEBEL MIT LAGERBOCK                   | 6 - Weichen                |             | 1'390.00               | 1'390.00 | 1'390.00             | 1'390.00 | 1'390.00 | 1'390.00 | 1'390.00 | _        |        |         |  |
| ES 1422- 1               | 295-13-0097              | LAENGSKANAL F.KASTENANSCHLUSS               | 6 - Weichen                |             | 653.00                 | 653.00   | 653.00               | 633.40   | 608.10   | 602.00   | 596.00   |          |        |         |  |
| ES 1423- 2               | 234-64-1007              | LAENGSKANAL M.AUSRUESTUNG                   | 6 - Weichen                |             | 1'795.00               | 1'795.00 | 1'795.00             | 1'795.00 | 1'795.00 | 1'795.00 | 1'795.00 |          |        |         |  |
| ES 1508- 4               | offen                    | SEITENWAND-ELEMENT                          | 6 - Weichen                |             | 72.35                  | 72.35    | 72.35                | 72.35    | 72.35    | 72.35    | 72.35    |          |        |         |  |
| ES 1509- 1               | 240-00-9001              | SEITENWAND                                  | 6 - Weichen                |             | 72.65                  | 72.65    | 72.65                | 72.65    | 72.65    | 72.65    | 72.65    |          |        |         |  |
| ES 1512- 8               | offen                    | ABDECKBLECH                                 | 6 - Weichen                |             | 34.15                  | 34.15    | 34.15                | 34.15    | 34.15    | 34.15    | 34.15    |          |        |         |  |
| CES 1513-7               | 264-01-1                 | LAGEREISEN                                  | 6 - Weichen                |             | 235.00                 | 235.00   | 235.00               | 235.00   | 235.00   | 235.00   | 235.00   |          |        |         |  |
| ES 1513- 9               | 220-74-0011              | LAGEREISEN                                  | 6 - Weichen                |             | 299.50                 | 299.50   | 299.50               | 299.50   | 299.50   | 299.50   | 299.50   |          |        |         |  |
| CES 1513-14              | 272-10-0078              | LAGEREISEN                                  | 6 - Weichen                |             | 214.00                 | 214.00   | 214.00               | 214.00   | 214.00   | 214.00   | 214.00   |          |        |         |  |
| ES 1513-25               | offen                    | LAGEREISEN                                  | 6 - Weichen                |             | 930.00                 | 930.00   | 930.00               | 930.00   | 930.00   | 930.00   | 930.00   |          |        |         |  |
| CES 1516- 1              | 253-30-3119              | ABDECKBLECH                                 | 6 - Weichen                |             | 70.40                  | 70.40    | 70.40                | 70.40    | 70.40    | 70.40    | 70.40    |          |        |         |  |
| CES 1525-102             | 272-10-0080              | LAGERBUEGEL                                 | 6 - Weichen                |             | 780.00                 | 780.00   | 780.00               | 780.00   | 780.00   | 780.00   | 780.00   |          |        |         |  |
| ES 1525-103              | 295-13-0098              | LAGERBUEGEL                                 | 6 - Weichen                |             | 892.00                 | 892.00   | 892.00               | 892.00   | 892.00   | 892.00   | 892.00   |          |        |         |  |
| CES 1525-104             | offen                    | LAGERBUEGEL                                 | 6 - Weichen                |             | 798.00                 | 798.00   | 798.00               | 798.00   | 798.00   | 798.00   | 798.00   |          |        |         |  |
| ES 1549- 1               | offen                    | ABDECKUNG ISOLIERT                          | 6 - Weichen                |             | 336.00                 | 336.00   | 336.00               | 325.90   | 312.90   | 309.80   | 306.70   |          |        |         |  |
| ES 1553-1                | 234-64-1005              | TRAVERSE                                    | 6 - Weichen                |             | 66.05                  | 66.05    | 66.05                | 64.05    | 61.50    | 60.90    | 60.30    |          |        |         |  |
| ES 1557- 1               | offen                    | ISOLIERPLATTE                               | 6 - Weichen                |             | 25.00                  | 25.00    | 25.00                | 25.00    | 25.00    | 25.00    | 25.00    |          |        |         |  |
| ES 1557- 3               | offen                    | ISOLIERPLATTE                               | 6 - Weichen                |             | 13.20                  | 13.20    | 13.20                | 13.20    | 13.20    | 13.20    | 13.20    |          |        |         |  |
| ES 1558- 1               | offen                    | UNTERLAGE                                   | 6 - Weichen                |             | 32.40                  | 32.40    | 32.40                | 32.40    | 32.40    | 32.40    | 32.40    |          |        |         |  |
| ES 1573- 1               | 234-64-1004              | SCHRAUBENSICHERUNG                          | 6 - Weichen                |             | 28.00                  | 28.00    | 28.00                | 28.00    | 28.00    | 28.00    | 28.00    |          |        |         |  |
| ES 1574- 1               | offen                    | ABDECKUNG                                   | 6 - Weichen                |             | 82.00                  | 82.00    | 79.55                | 76.35    | 75.60    | 75.60    | 75.60    |          |        |         |  |
| ES 1574- 2               | 221-21-10                | ABDECKUNG                                   | 6 - Weichen                |             | 82.00                  | 82.00    | 79.55                | 76.35    | 75.60    | 75.60    | 75.60    |          |        |         |  |
| EZ 11-14                 |                          | VERBINDUNGSSTANGE                           | 6 - Weichen                | auf Anfrage | 02.00                  |          |                      |          |          |          |          |          |        |         |  |
| EZ 19-257                | offen                    | ANTRIEBSTANGE                               | 6 - Weichen                |             | 1'340.00               | 1'340.00 | 1'340.00             | 1'340.00 | 1'340.00 | 1'340.00 | 1'340.00 |          |        |         |  |
| EZ 19-264                | offen                    | ANTRIEBSTANGE                               | 6 - Weichen                |             | 1'530.00               | 1'530.00 | 1'530.00             | 1'530.00 | 1'530.00 | 1'530.00 | 1'530.00 |          |        |         |  |
| EZ 203- 1                | 253-70-7012              | ANSCHLUSSAUGE M.BUECHSEN D 20               | 6 - Weichen                |             | 427.00                 | 427.00   | 427.00               | 427.00   | 427.00   | 427.00   | 427.00   |          |        |         |  |
| EZ 203- 2                | 253-70-7013              | ANSCHLUSSAUGE M.BUECHSEN D 20               | 6 - Weichen                |             | 430.00                 | 430.00   | 430.00               | 430.00   | 430.00   | 430.00   | 430.00   |          |        |         |  |
| EZ 203- 2                | 233-80-5125              | GESTAENGEROHR MIT REGMUFFEN                 | 6 - Weichen                |             | 1'096.00               | 1'096.00 | 1'096.00             | 1'096.00 | 1'096.00 | 1'096.00 | 1'096.00 |          |        |         |  |
| CEZ 204-15               | 233-80-0120              | LAENGSGESTAENGE REGULIERBAR                 | 6 - Weichen                | auf Anfrage | 1080.00                | 1080.00  | 1080.00              | 1080.00  | 1080.00  | 1000.00  | 1080.00  |          |        |         |  |
| EZ 207- 9                | 272-31-0301              | LAENGSGESTAENGE M.KANAL EINST.              | 6 - Weichen                | auf Anfrage |                        |          |                      |          |          |          |          |          |        |         |  |
| EZ 210-4                 | 272-31-0301<br>offen     | KREUZGELENK                                 | 6 - Weichen                | aui Antrage | 320.00                 | 320.00   | 320.00               | 320.00   | 320.00   | 320.00   | 320.00   | -        |        | 320.0   |  |
| CEZ 305- 6               | offen                    | KREUZGELENK                                 |                            | auf Anfrage | 320.00                 | 320.00   | 320.00               | 320.00   | 320.00   | 320.00   | 320.00   |          |        | 320.0   |  |
| JEZ 305-6                | otten                    | KREUZGELENK                                 | 6 - Weichen                | aut Anfrage |                        |          |                      |          |          |          |          |          |        |         |  |

- .pdf format
- updated once a year
- labour intensive
- no information about product



- online Web-shop
- linked to ERP (SAP)
- automatic updates
- further information, e.g. data sheets

#### From ticket counters to «swipe-in» and «be-in»



- labour intensive
- long waiting time
- «pre-paid», i.e. destination must be known
- not Covid-19 safe



- automated (be-in) or assisted (swipe-in)
- no waiting time
- best price «post-paid»
- Covid-19 safe

#### Free usable | © Siemens 2022 | BODI | SMO NEE RC-CH CS | Nov 2022

## Contact

Publisher: Siemens Mobility AG

**Dirk Boedeker** 

Regional Business Unit Customer Services SMO NEE RC-CH CS Hammerweg 1 8304 Wallisellen Schweiz

Mobile: +41 79 799 1776

E-Mail dirk.boedeker@siemens.com

