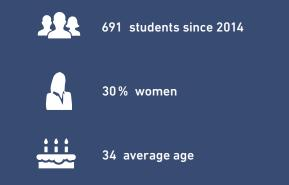
ETH zürich

MAS MTEC Facts and Figures

Demographics and background of newly enrolled MAS MTEC students in the last ten years form 2014 to 2023.



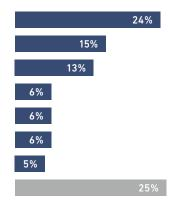
Professional background

Manufacturing (w/o electronics) Manufacturing of electronics Information & communication Architecture & civil engineering Consultancy Finance & insurance Scientific research and dev. Other

Nationality

International

49%



Swiss

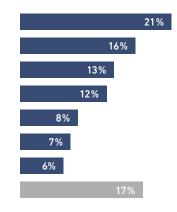
51%

Work experience



Academic background

Electrical engineering & IT Mechanical & process eng. Natural sciences & mathematics Computer science Civil, environm. & geomatic eng. System-oriented sciences Medicine, psychology, health Other



96% of MAS MTEC alumni would recommend the programme to their colleagues.

Source: D-MTEC Alumni Survey 2020, n=249.



91% of MAS MTEC alumni claim the programme led to an increase in their professional responsibility. (43% claim this to be a large or very large effect).

Source: D-MTEC Alumni Survey 2020, n=235.

D MTEC